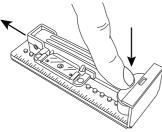
## 25mm Slat Cutters Instructions for use

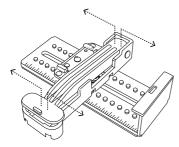


First shorten the headrail and bottom bar according to instructions enclosed with the Venetian Blinds. Subsequently, adjust the slats by:

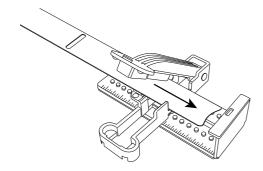
Push down and pull back the cutter top part



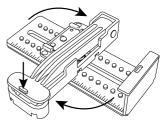
3 Lift up and then move the cutter left or right to adjust your trim length — use the metric or imperial gauge on the edges to assist you.



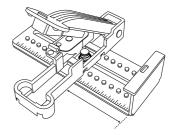
Slide blind slats in place and ensure to cut one slat at a time **ONLY** 



2 Swivel the cutter 90° clockwise till it locks



4 Release again to lock at the appropriate length you wish to cut from your blind slat. (Remember, the amount you trim off each side is **half** the total amount you want to shorten from the headrail).



**6** To trim, simply push down in a firm fashion, much like you would a paper hole-punch.

